

E9B226-	
---------	--

haco numb

Color	Finish
Temperature	Options

1.To build a product code in our configurator select the specify button on the base model # product page

2. To build a manual product code on this datasheet choose from the options listed below in blue font and add the suffix to the base model #

GENERAL

Series: Team
Subseries: Team Bollard
Brand: Platek
Division: Exterior
Mounting Type: Post
Mounting Location: Above Ground
Subcategory: Bollard

Subcategory: Bollard PHYSICAL Shape: Rectangle Length (mm): 280 Length (in): 11 Width (mm): 102 Width (in): 4 Height (mm): 600 Height (in): 23 1/8 Light Distribution: Direct Weight (kg): 4.5 Weight (lbs): 9.92 Screws: A4 stainless steel Diffuser: Transparent Methacrylate Fixture Finish: BLK / WHI / GRY / COR / ANT / BRZ Fixture Material: Extruded Aluminum

ELECTRICAL

Lamp Type: LED
Input Wattage (W): 16.5
Total Output Wattage (W): 15.8
Dimming: Non-Dimmable / 0-10V Dimming
Driver Included: No
Driver Location: Remote
Driver Type: Constant Voltage – Universal
Driver Class: Class 2
Input Voltage (V): 120 - 277
Output Voltage (V): 24
Constant Voltage (V): 24
Upon Request: Remote: Phase dimming 120Vac / Integral: Non-Dimming

LED

Max. Delivered Lumen (lm): 890 / 925

Nominal Lumen (lm): 1600 / 1664

CRI: >80 CRI

Lamp Life (hrs): 60000

OPTICAL

Optico: 1 Opening

RATINGS AND CERTIFICATIONS


Certified By: Certified for North American Standards

IP rating: IP68

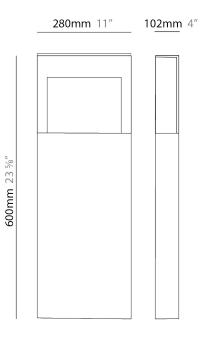
IK Rating: IK08

Bug Rating: B1 U0 G1

Color Temperature (°K): 2700 / 3000 / 4000





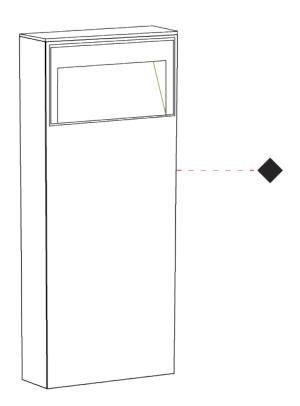






E9B226-

ROJECT	
YPE	
PECIFIER	
UANTITY	
ATE	







base number

Color	Finish
Temperature	Options

1.To build a product code in our configurator select the specify button on the base model # product page

2. To build a manual product code on this datasheet choose from the options listed below in blue font and add the suffix to the base model #

GENERAL

Series: Team Subseries: Team Bollard Brand: Platek Division: Exterior Mounting Type: Post Mounting Location: Above Ground

Subcategory: Bollard PHYSICAL Shape: Rectangle Length (mm): 280 Length (in): 11 Width (mm): 102 Width (in): 4 Height (mm): 600 Height (in): 23 $\frac{5}{8}$ Light Distribution: Direct Weight (kg): 4.5 Weight (lbs): 9.92 Screws: A4 stainless steel Diffuser: Transparent Methacrylate Fixture Finish: BLK / WHI / GRY / COR / ANT / BRZ Fixture Material: Extruded Aluminum


ELECTRICAL

Lamp Type: LED Input Wattage (W): 35 Total Output Wattage (W): 29 Dimming: Non-Dimmable / 0-10V Dimming Driver Included: No Driver Location: Remote Driver Type: Constant Voltage - Universal Driver Class: Class 2 Input Voltage (V): 120 - 277 Output Voltage (V): 24 Constant Voltage (V): 24 Color Temperature (°K): 2700 / 3000 / 4000

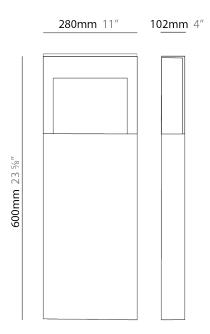
Max. Delivered Lumen (lm): 1780 / 1850 Nominal Lumen (lm): 3200 / 3328 CRI: >80 CRI Lamp Life (hrs): 60000 OPTICAL Optic°: 2 Openings

RATINGS AND CERTIFICATIONS

Certified By: Certified for North American Standards IP rating: IP68 IK Rating: IK08 Bug Rating: B1 U0 G1





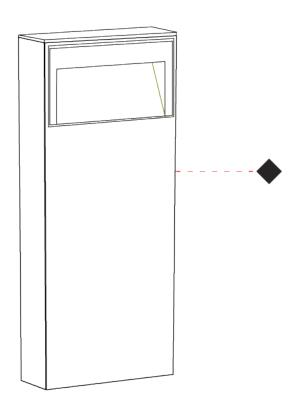






E9B227-

PROJECT	
ТҮРЕ	_
SPECIFIER	_
QUANTITY	_
DATE	_







EΩ	DJ.	20
E 7	DZ.	Z0-

base number

Temperature Options

1.To build a product code in our configurator select the specify button on the base model # product page

2. To build a manual product code on this datasheet choose from the options listed below in blue font and add the suffix to the base model #

GENERAL

Series: Team Subseries: Team Bollard Brand: Platek Division: Exterior Mounting Type: Post Mounting Location: Above Ground

Subcategory: Bollard PHYSICAL Shape: Rectangle Length (mm): 280 Length (in): 11 Width (mm): 102 Width (in): 4 Height (mm): 900 Height (in): 35 1/16 Light Distribution: Direct Weight (kg): 9.5 Weight (lbs): 20.49 Screws: A4 stainless steel Diffuser: Transparent Methacrylate Fixture Finish: BLK / WHI / GRY / COR / ANT / BRZ Fixture Material: Extruded Aluminum


ELECTRICAL

Lamp Type: LED Input Wattage (W): 16.5 Total Output Wattage (W): 15.8 Dimming: Non-Dimmable / 0-10V Dimming Driver Included: No Driver Location: Remote Driver Type: Constant Voltage - Universal Driver Class: Class 2 Input Voltage (V): 120 - 277 Output Voltage (V): 24 Constant Voltage (V): 24

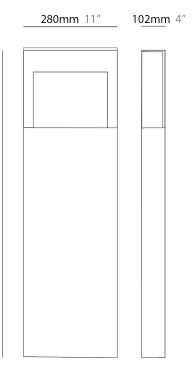
Color Temperature (°K): 2700 / 3000 / 4000 Max. Delivered Lumen (lm): 890 / 925 Nominal Lumen (lm): 1600 / 1664 CRI: >80 CRI Lamp Life (hrs): 60000 OPTICAL Optic°: 1 Opening

RATINGS AND CERTIFICATIONS

Certified By: Certified for North American Standards IP rating: IP68 IK Rating: IK08







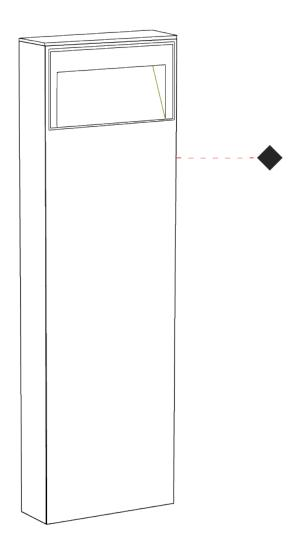
900mm 35 7/₆′





E9B228-

PROJECT	
ТҮРЕ	
SPECIFIER	
QUANTITY	
DATE	







E9B229-

base number

Color	Finish
Temperature	Options

1.To build a product code in our configurator select the specify button on the base model # product page

2. To build a manual product code on this datasheet choose from the options listed below in blue font and add the suffix to the base model #

GENERAL

Series: Team
Subseries: Team Bollard
Brand: Platek
Division: Exterior
Mounting Type: Post
Mounting Location: Above Ground
Subcategory: Bollard

Subcategory: Bollard PHYSICAL Shape: Rectangle Length (mm): 280 Length (in): 11 Width (mm): 102 Width (in): 4 Height (mm): 900 Height (in): 35 1/16 Light Distribution: Direct Weight (kg): 9.5 Weight (lbs): 20.49 Screws: A4 stainless steel Diffuser: Transparent Methacrylate Fixture Finish: BLK / WHI / GRY / COR / ANT / BRZ Fixture Material: Extruded Aluminum

ELECTRICAL

Lamp Type: LED
Input Wattage (W): 35

Total Output Wattage (W): 29

Dimming: Non-Dimmable / 0-10V Dimming
Driver Included: No
Driver Location: Remote
Driver Type: Constant Voltage – Universal
Driver Class: Class 2
Input Voltage (V): 120 - 277
Output Voltage (V): 24

LED

LED

Color Temperature (°K): 2700 / 3000 / 4000

Max. Delivered Lumen (lm): 1780 / 1850

Nominal Lumen (lm): 3200 / 3328

CRI: >80 CRI


Lamp Life (hrs): 60000

OPTICAL

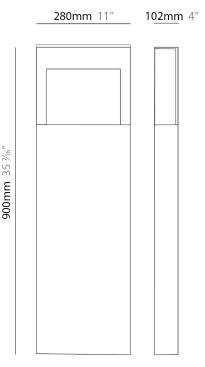
Optic°: 2 Openings

RATINGS AND CERTIFICATIONS

Certified By: Certified for North American Standards
IP rating: IP68
IK Rating: IK08





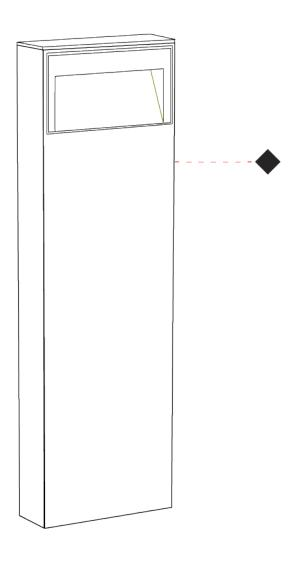






E9B229-

PROJECT	
ТҮРЕ	
SPECIFIER	
QUANTITY	
DATE	








TEAM

Fixture Finish













Digital: Not all screens are calibrated the same, and therefore, colors will appear differently between screens. **Physical:** When texture is involved, there will be variations in color, character and tone within a product series and between product families.





TEAM

PROJECT
ТҮРЕ
SPECIFIER
QUANTITY
DATE

LEGEND

100				-	1 1 1 5 1 1 1 1 1 1 1 1 1 1 1 1 1 1 1 1
<u></u>	floor-mounted	¥	pivotable	⊛	special LED (upon request) RGB, RGBW, tunable, gold+, meat+, art+, fashion+
7	wall and ceiling: recessed and surface mounted	C	rotating	0	warm dim / natural dimming LED
\uparrow	ceiling-mounted and wall-mounted	Œ	illuminate tilted	0	rechargeable battery powered
\rightarrow	wall-mounted	I	color of suspension cable	in the second	fixture with natural vivid LED (upon request)
Y	omni-directional light distribution	1	length of suspension cable	CRI	color rendering index
À	direct light distribution	Δ	reflector degree selection	℃	color temperature
X	direct/indirect light distribution	s s	super spot	LM	lumen (luminous flux)
M	indirect light distribution	*	lens	₩	efficacy (lumens per watt)
	asymmetric light distribution	\otimes	lens pack	UGR	Unified Glare Rating (UGR) range from 5-40
$\overline{\Lambda}$	aura light distribution	0	shine ring	*	marine grade (AISI 316 stainless steel)
R	round wall or ceiling cut-out	0	integrated shine ring with diffuser	30	walk on
ZŢ	square wall or ceiling cut-out		free individual colors 01-29	②	drive on
4	the supplied jig specifies the cutout dimensions	Ĉ	individual colors: 00 (free of charge), 01-25 (extra charge)	DSC	Dark Sky Compliance
□ ←,+	minimum distance (meters) lamp - object	♦	luminaire part to be colored (F1)	Ġ	Americans with Disabilities Act (less than 4" off the wall located between 27"-84" from floor)
\pm	recessed depth		luminaire part to be colored (F2)		lamp protected against explosion
<u></u>	ceiling thickness in mm		luminaire part to be colored (F3)	4	blown glass using traditional methods by master glass blower
1	ceiling thickness selection		luminaire part to be colored (F4)	● ®	acoustic material
	dimmable DP (phase), DV (0-10V), DD (dali), DS (step-dim)	•	luminaire part to be colored (F5)		protection class I, protection insulation
	included or excluded LED driver/transformer/ control gear	•	color of 3-circuit adaptor		protection class II, protection insulation
み	separately switchable	\odot	indirect diffuser		ETL Certified to UL and CSA Standards
•	sensor	0	direct diffuser	շ (Մ) սո	UL Certified to UL and CSA Standards
	remote control	1	ball-proof (upon request)	(II)	CSA Certified to UL and CSA Standards
9	available upon request	O	accessory	Z	Certified for North American Standards

IP RATING

IP20	protected against ingress of solid bodies greater than 12.5mm (finger)
IP33	protected against ingress of solid bodies greater than 2.5mm protected against sprays of water up to 60 degrees from the vertical (rain)
IP40	protected against ingress of solid bodies greater than 1mm (wire) no protection against the ingress of moisture
IP43	protected against ingress of solid bodies greater than 1mm (wire) protected against sprays of water up to 60 degrees from the vertical (rain)
IP44	protected against ingress of solid bodies greater than 1mm (wire) protected against water splashed from all directions
IP54	protected against limited ingress of dust (wet rooms/covered outdoor areas) protected against water splashed from all directions
IP65	protected against ingress of dust protected against jets of water
IP66	protected against ingress of dust protected against powerful jets of water or heavy seas
IP67	protected against ingress of dust protected against immersion of water between 15cm - 1m for 30 minutes
IP68	protected against ingress of dust protected against immersion of water under pressure for long periods

IK RATING

above the surface)

IK02	above the surface)
ІКОЗ	protected against 0.35 joules impact (equivalent to 0.25kg mass dropped from 140mm above the surface)
IK04	protected against 0.5 joules impact (equivalent to 0.25kg mass dropped from 200mm above the surface)
IK05	protected against 0.7 joules impact (equivalent to 0.25kg mass dropped from 280mm above the surface)
1K06	protected against 1 joules impact (equivalent to 0.25kg mass dropped from 400mm above the surface)
IK07	protected against 2 joules impact (equivalent to 0.5kg mass dropped from 400mm above the surface) $$
IK08	protected against 5 joules impact (equivalent to 1.7kg mass dropped from 300mm above the surface)
IK09	protected against 10 joules impact (equivalent to 5.0kg mass dropped from 200mm above the surface)

protected against 20 joules impact (equivalent to 5.0kg mass dropped from 400mm above the surface)

protected against 0.14 joules impact (equivalent to 0.25kg mass dropped from 56mm

protected against 0.2 joules impact (equivalent to 0.25kg mass dropped from 80mm